

SCUP North Atlantic University at Albany Rena Cheskis-Gold

March 2023

TODAY'S ROADMAP

- Learning Outcomes
- The Cliff
- The College Cascade (and more)
- Environmental Factors
- Enrollment Management: College Strategies
- Discussion: Campus Examples, Planning Ramifications, Q&A
- Acknowledgements

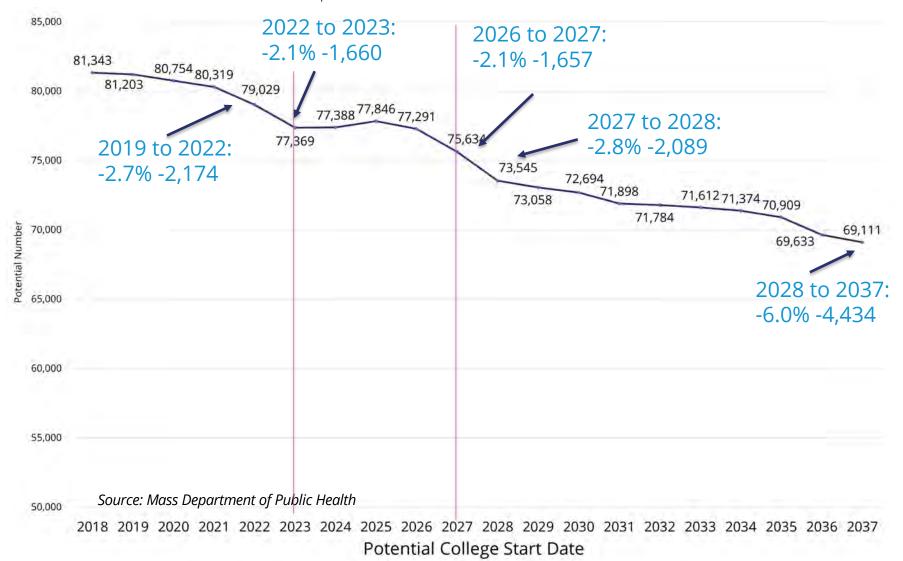
LEARNING OUTCOMES

- Circumvent the gloom and doom hype of the demographic cliff with a better understanding of the demographic facts.
- Understand the broader context of enrollment beyond sheer demographics.
- Contribute more deeply to the campus conversation by moving beyond simple enrollment numbers to differences by gender and race/ethnicity.
- Use specific lessons learned from peer strategies as a catalyst for campus discussion.



THE ROLLING CLIFF

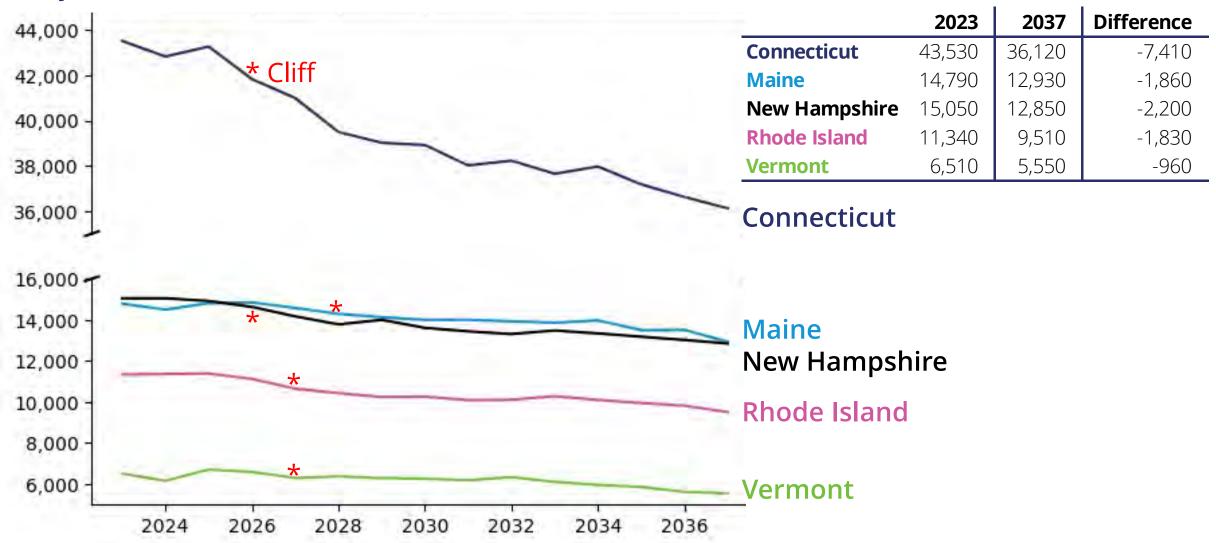
MASSACHUSETTS BIRTHS, AND POTENTIAL COLLEGE START DATE

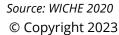


- Slow decline, then first drop in 2022
- Significant drop in 2023, and stable thru 2026
- Significant drop and steep decline starting in 2027
- 2022 to 2037:10,000 fewer potential MA college students

THE CLIFF IN NEW ENGLAND STATES

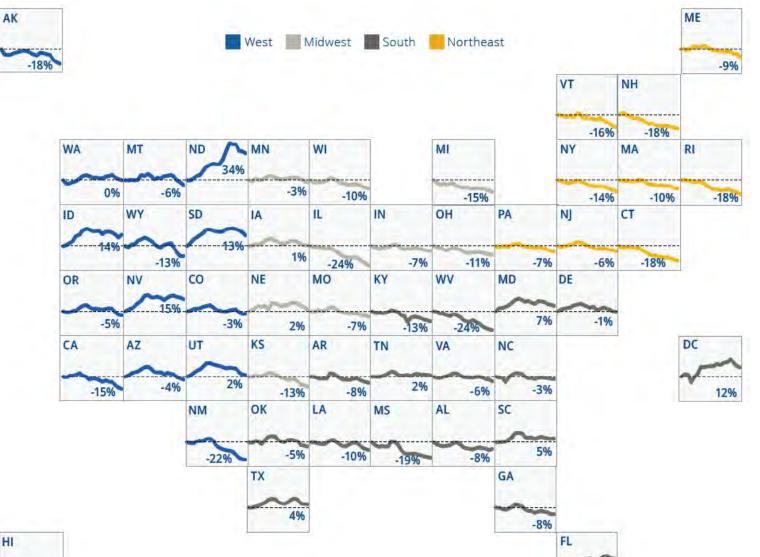
PROJECTED HIGH SCHOOL GRADUATES, SPRING 2023 TO 2037





NATIONWIDE PROJECTIONS OF HIGH SCHOOL GRADUATES

BY STATE, SPRING 2020 TO 2037



Growth States	%
North Dakota	34%
Florida	18%
Nevada	15%
Idaho	14%
South Dakota	13%
Maryland	7%
South Carolina	5%
Texas	4%
Tennessee	2%
Nebraska	2%
lowa	1%

Source: WICHE 2020 © Copyright 2023

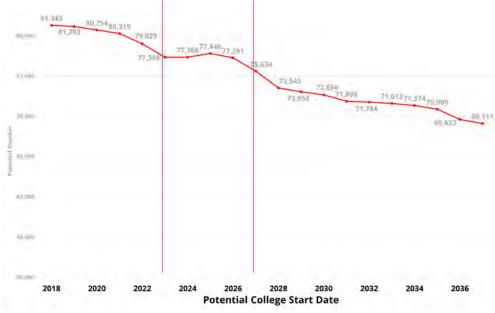






BEYOND BIRTHS: THE COLLEGE CASCADE

BIRTHS, AND POTENTIAL COLLEGE START DATE



Source: Mass Department of Public Health

Birth to College Attendance: possible factors for change

Demographic Factors

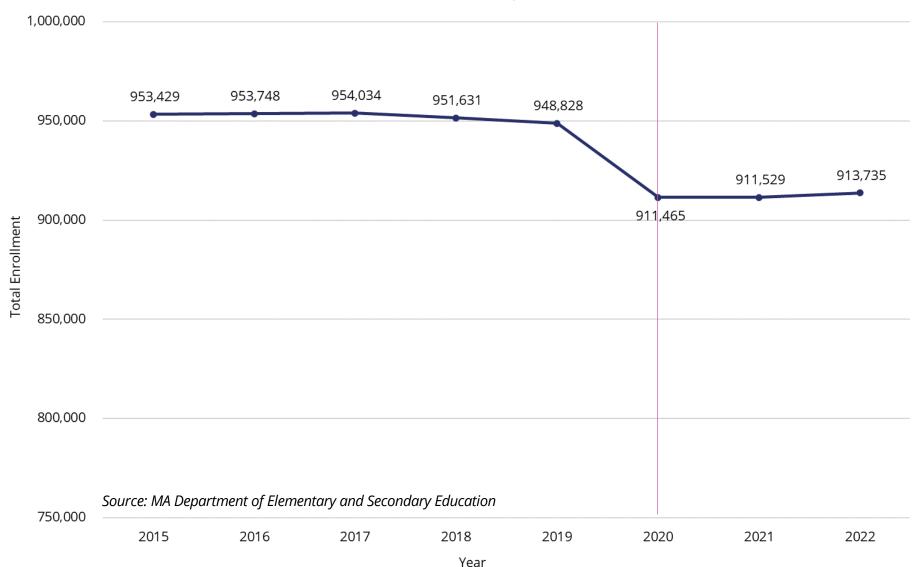
- In-state/out-state migration, domestic and international
- Change in age at marriage or birth rate

College Choice Factors

- High School graduation rate, and who graduates
- College attendance rate, and who attends
- Choice of college level: 2-year, 4-year
- Public/private school choice
- Choice of in-state/out-of-state
- In-state choice of 4-year college level:
 Community College, State system, Flagship system
- College retention and graduation

STATEWIDE PUBLIC SCHOOL ENROLLMENT

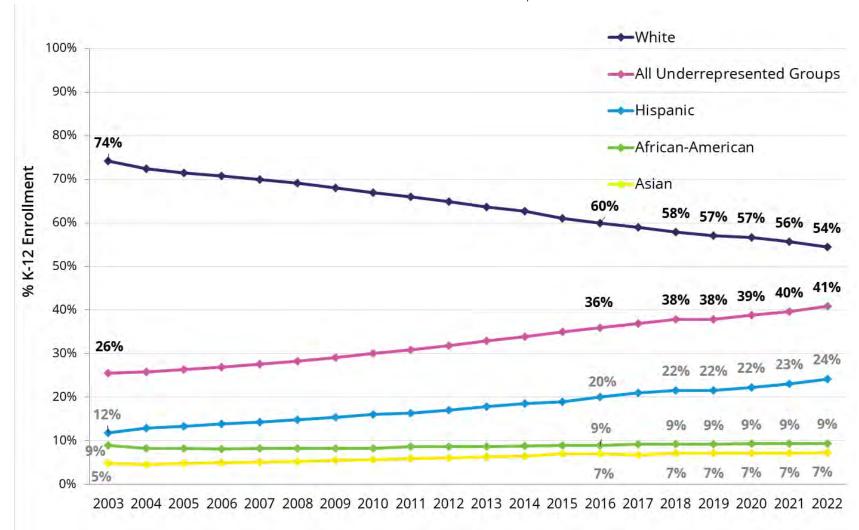
MASSACHUSETTS PUBLIC K-12 STUDENTS, FALL 2015 TO 2022



- Pandemic effect mingled with expected birthrate drop
- 2019 to 2020:-37,363

STATEWIDE PUBLIC SCHOOL ENROLLMENT, BY RACE/ETHNICITY

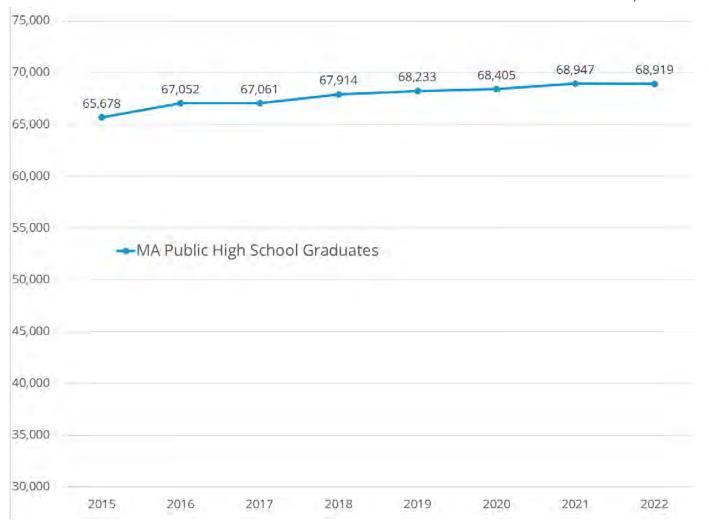
MASSACHUSETTS PUBLIC K-12 STUDENTS, FALL 2003 TO 2022



 Dramatic cultural landscape change

NUMBER OF PUBLIC HIGH SCHOOL GRADUATES

MASSACHUSETTS PUBLIC HIGH SCHOOL STUDENTS, 2015 TO 2022



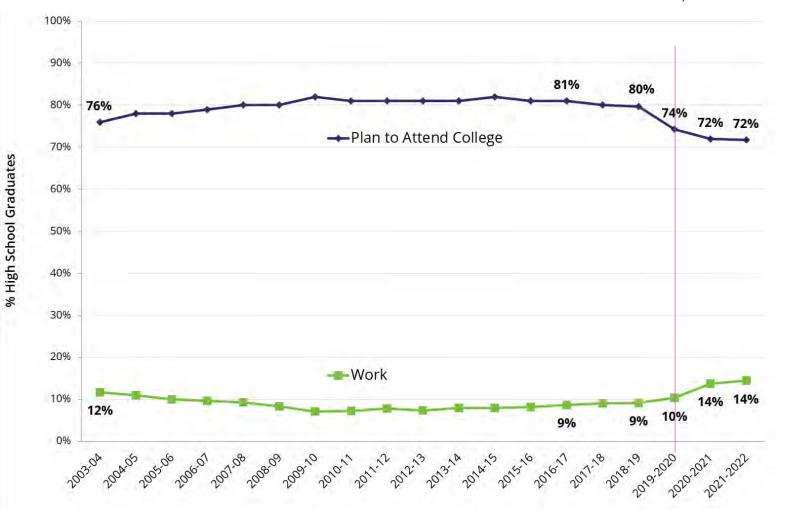
- # Public H.S. Graduates stable
- Public H.S. Graduation Rate slightly increasing

2019: 88% 2022: 90%

 All rates differ by gender, race/ethnicity, socioeconomic status

GRADUATION PLANS

MASSACHUSETTS PUBLIC HIGH SCHOOL GRADUATES, SPRING 2004 TO 2022



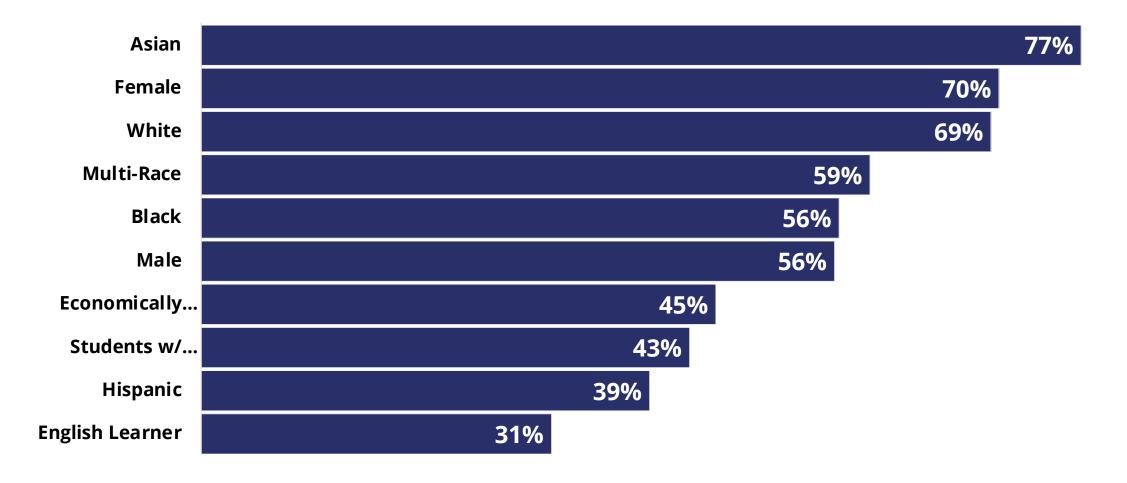
Is this a COVID-induced trend that can be ameliorated? Will it continue?

- Spring 2019: 80% college bound
 Spring 2022: 72% college bound
- All rates differ by gender, race/ethnicity, socioeconomic status

Some suggestion that more students are entering high-paying trades.

COLLEGE ATTENDANCE: DIVERSE STUDENT IDENTITIES

MASSACHUSETTS PUBLIC HIGH SCHOOL GRADUATES, SPRING 2021



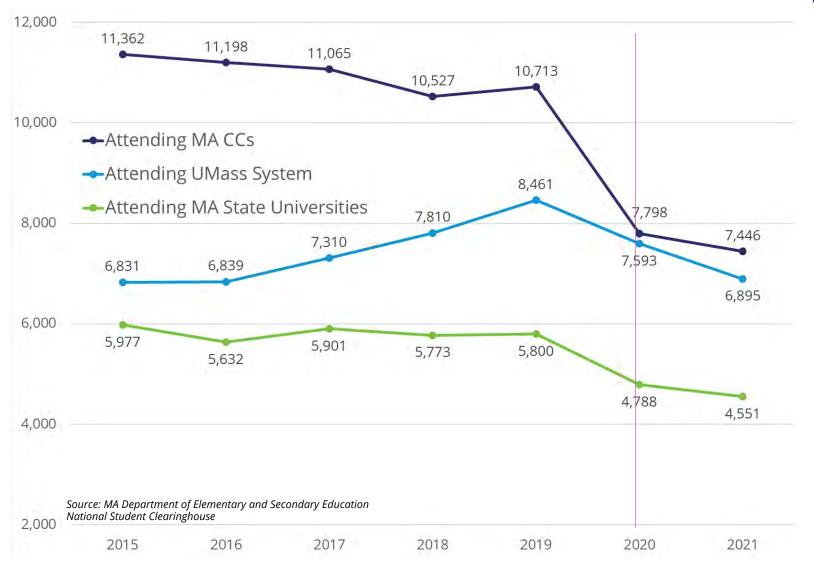
TYPE OF COLLEGE PLANS (ANY STATE)

MASSACHUSETTS PUBLIC HIGH SCHOOL GRADUATES, SPRING 2004 TO 2022)



MASSACHUSETTS PUBLIC COLLEGE ATTENDANCE

CHOICES OF MASSACHUSETTS PUBLIC HIGH SCHOOL GRADUATES, FALL 2015 TO 2021

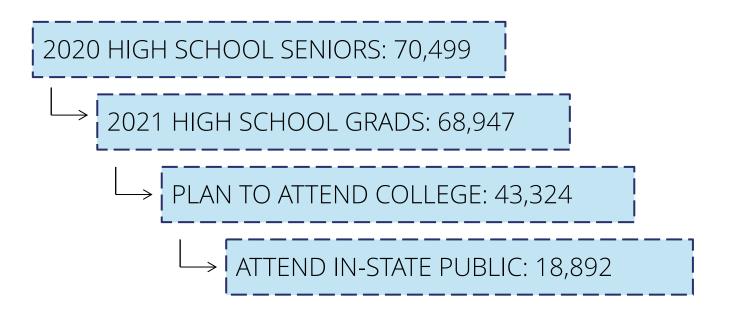


Until Fall 2020:

- MA CC's down
- U Mass up
- MA State down

THE MASSACHUSETTS COLLEGE CASCADE

PUBLIC HIGH SCHOOL GRADUATES TO IN-STATE HIGHER ED PLANS, 2021

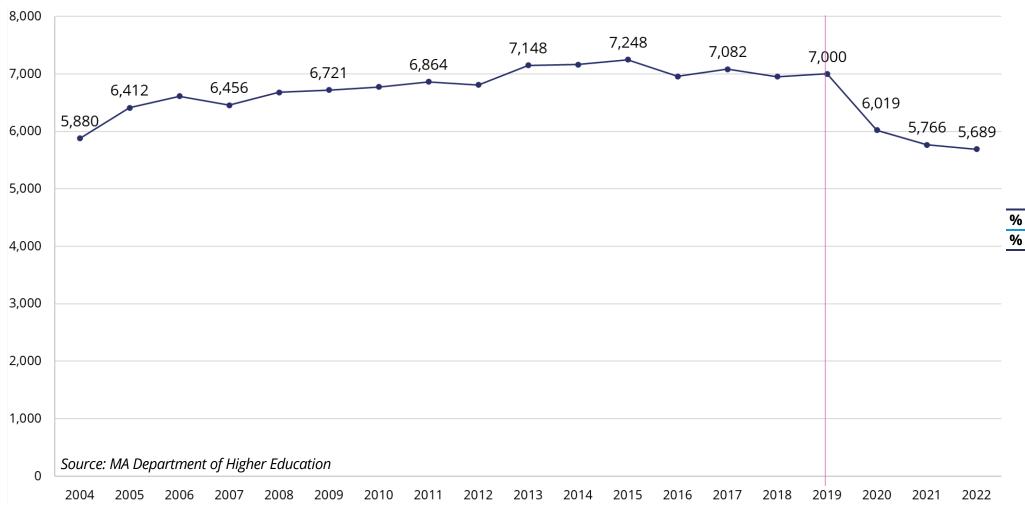


27%
In-state college attendance

Source: MA Department of Elementary and Secondary Education, National Student Clearinghouse

FIRST-TIME, FULL-TIME UNDERGRADUATES

MASSACHUSETTS STATE UNIVERSITY SYSTEM, FALL2004 TO 2022

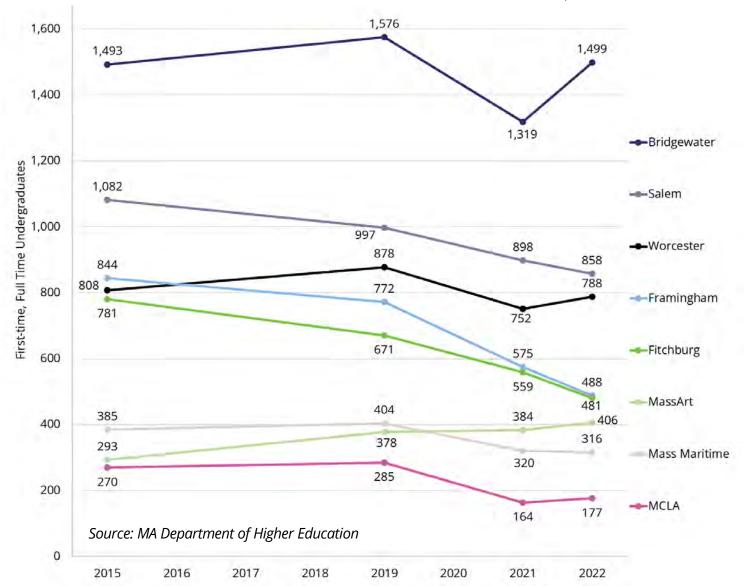


	2022 113	2022 FII 3t-
	Grads	time UGs
% White	60%	63%
% URGs	40%	36%

2022 HC 2022 Eirct.

FIRST-TIME, FULL-TIME UNDERGRADUATE ENROLLMENT

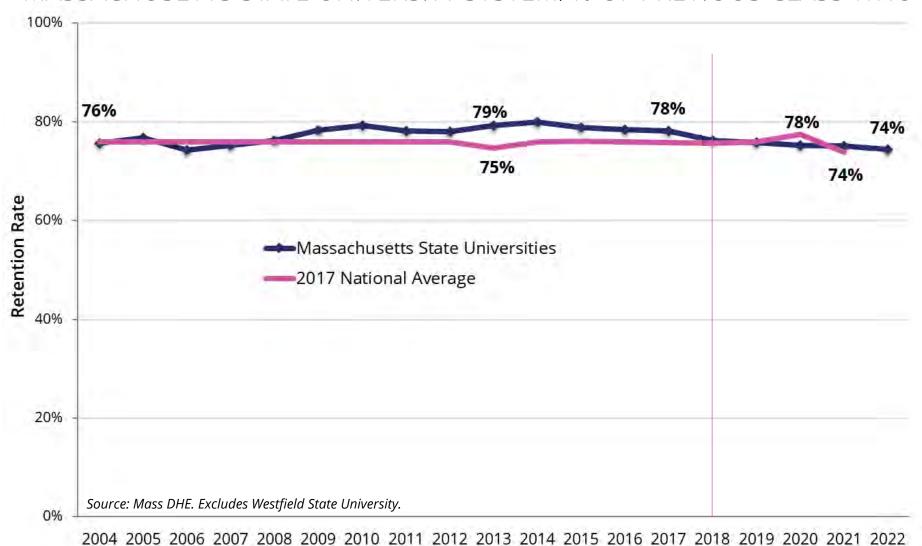
MASSACHUSETTS STATE UNIVERSITY SYSTEM, FALL 2015 TO 2022



- Most State U's down
- Specialty U's are holding steady in 2022

FIRST-TIME FULL-TIME RETENTION RATES

MASSACHUSETTS STATE UNIVERSITY SYSTEM, % OF PREVIOUS CLASS WHO RETURN TO CAMPUS



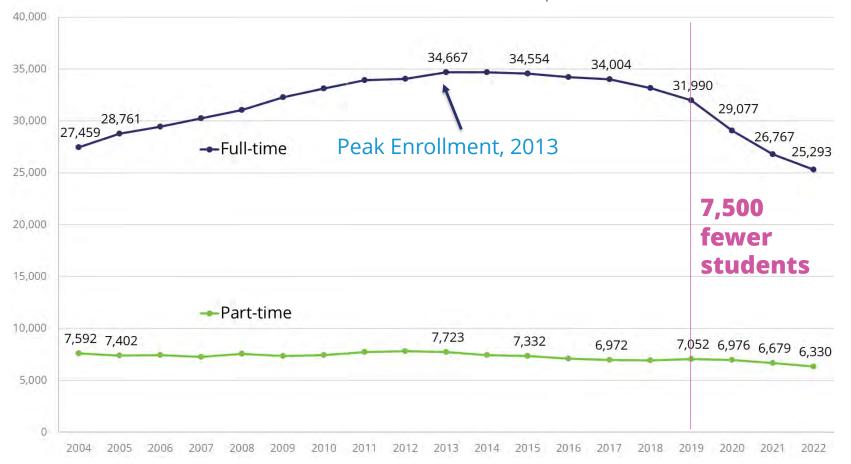
2017: 78%

2022: 74%

....

UNDERGRADUATE ENROLLMENT, FULL-TIME AND PART-TIME

MASSACHUSETTS STATE UNIVERSITY SYSTEM, FALL 2004 TO 2022



Full-Time Enrollment Change
 2013 to 2019: -8% -2,677

2019 to 2022: -21% -6,697

Part-Time Enrollment Change

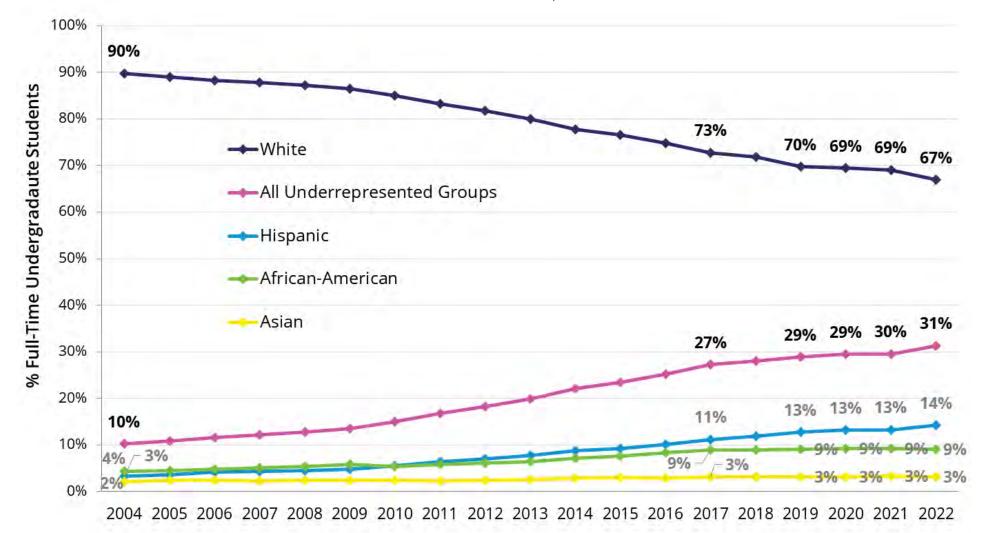
2013 to 2019: - 9% -671

2019 to 2022: -10% -722

Source: MA Department of Higher Education

FULL-TIME UNDERGRADUATE ENROLLMENT, BY RACE/ETHNICITY

MASSACHUSETTS STATE UNIVERSITY SYSTEM, FALL 2004 TO 2022

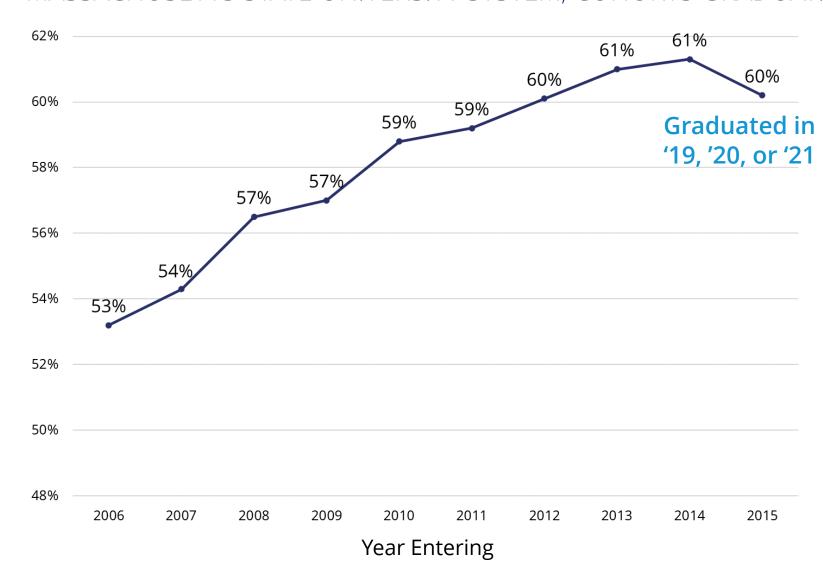


	HS Grads	Undergrads
% White	60%	67%
% URGs	40%	31%

Source: MA Department of Higher Education

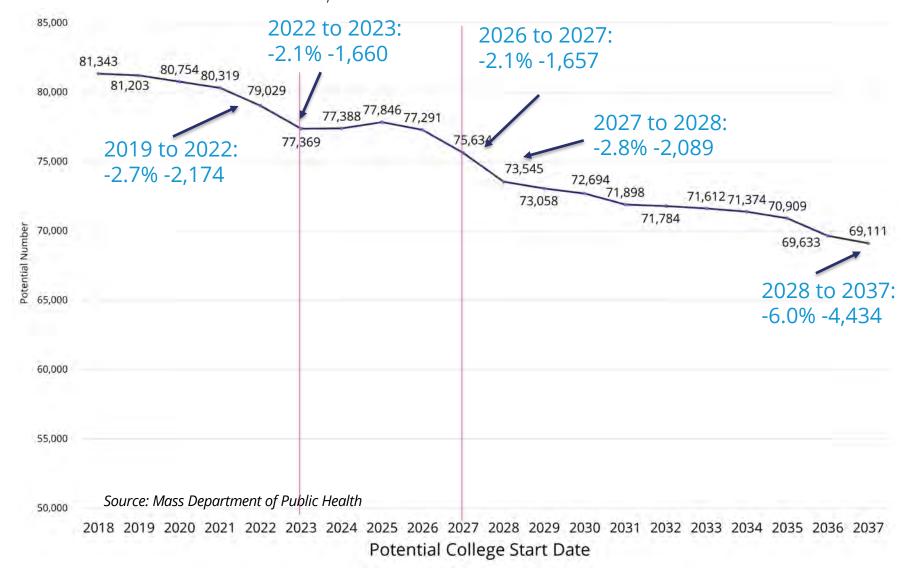
6-YEAR COLLEGE GRADUATION RATES

MASSACHUSETTS STATE UNIVERSITY SYSTEM, COHORTS GRADUATING IN 2012 TO 2021



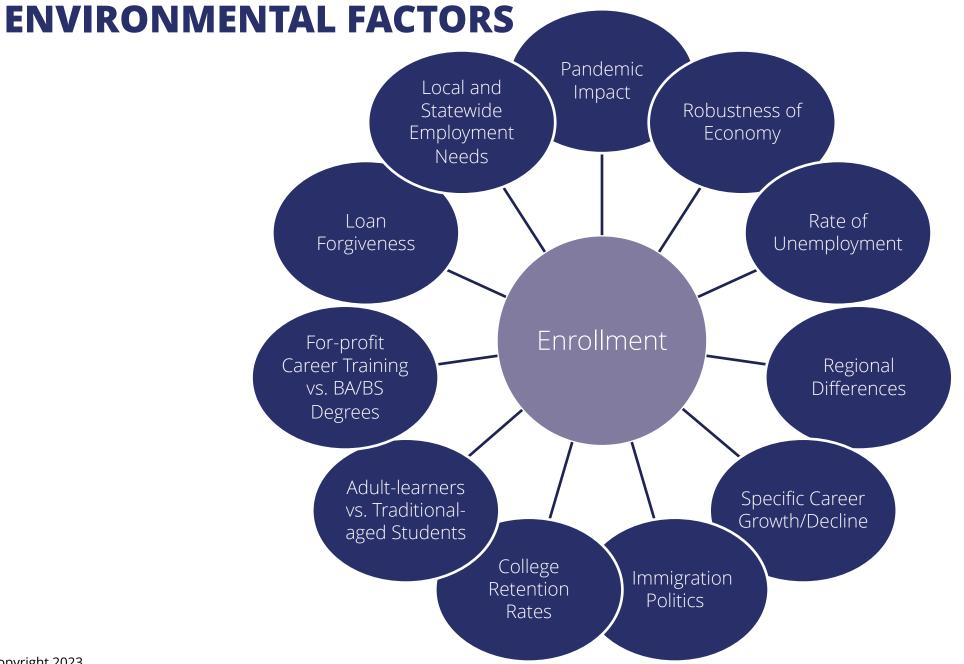
THE ROLLING CLIFF REVISITED

MASSACHUSETTS BIRTHS, AND POTENTIAL COLLEGE START DATE



- PREVIOUS DECLINE 2018 to 2023: -4,000 fewer
- NEAR FUTURE 2023 to 2026: years of stability
- CLIFF AND BEYOND 2027 to 2037:6,500 fewer potential MA college students







ENROLLMENT MANAGEMENT GRADE SCHOOL EXPOSURE HIGH SCHOOL OUTREACH CAMPUS VISITS AND "EARLY COLLEGE" FIRST-YEAR FIRST-TIME APPLICATIONS ADMITTED STUDENT PROGRAMMING PRE-ENROLLMENT PROGRAMS **ORIENTATION EXPERIENCES** RETENTION SUPPORT TRANSFER APPLICATIONS - RETURNEES CAREER PLANNING SERVICES

UNIVERSITY OF MASSACHUSETTS LOWELL

ENROLLMENT MANAGEMENT PROGRAMS

Grade School Exposure:

- Campus visits starting in 5th to 6th grade, introduce students to college activities
- Whet their appetites for college
- Demystify terminology: what is a bursar?
- Partner with local youth organizations
- Help direct students in choosing High School classes that connect to desired college path





Recruitment and Retention Strategies:

- "Enrollment management is everyone's responsibility":
 Departments of Housing, Financial Aid, Student Affairs,
 and Provost's Office all work together closely
- First public institution in New England to go test optional
- On-campus housing a boon to retention
- Special effort to make accommodations available
- Put support services like food pantry in prominent locations – not an embarrassment!





UNIVERSITY OF MASSACHUSETTS LOWELL







High School Recruitment and Early College:



Commonwealth Collegiate Academy (CCA) offers no-cost classes that count for both High School and College, up to 30 credits

- Delivered remotely in high school classrooms and co-taught by a high school teacher, so fewer geographic barriers to Early College
- Courses in subjects not usually offered in high school, e.g. Forensics, Business Law
- Post-pandemic opportunity to ease transition from high school to college-level work

The "First to Launch" summer program of the River Hawks Scholars Academy targets incoming 1st-gen freshmen for mentorship

- Participants get access to an upper division fellow
 1st-gen mentor and a coach
- Option to take a 3-credit summer course

BINGHAMTON UNIVERSITY

ENROLLMENT MANAGEMENT STRATEGIES

- As the top NY State university, have a large pool of applicants to attract – currently good cost value
- Chose to grow UG numbers during the pandemic
- Developed highly customized marketing strategies based on specific zip code data analysis, both in- and out-of-state
- Heavily utilizes alumni base for both recruitment and post-graduation job placement
- Establishes relationships with high school counselors
- Customized recruitment materials in Spanish
- Early alert program to support retention with professional Academic Case Managers in addition to volunteer faculty advisors
 - Triage: financial, academic, mental health
 - Conceived of as a part of Enrollment Management
- Invested in spectacular Fleishman Career Center, which is also tied to Enrollment Management



Photo booth for free professional headshots at Career Center



WORCESTER STATE UNIVERSITY

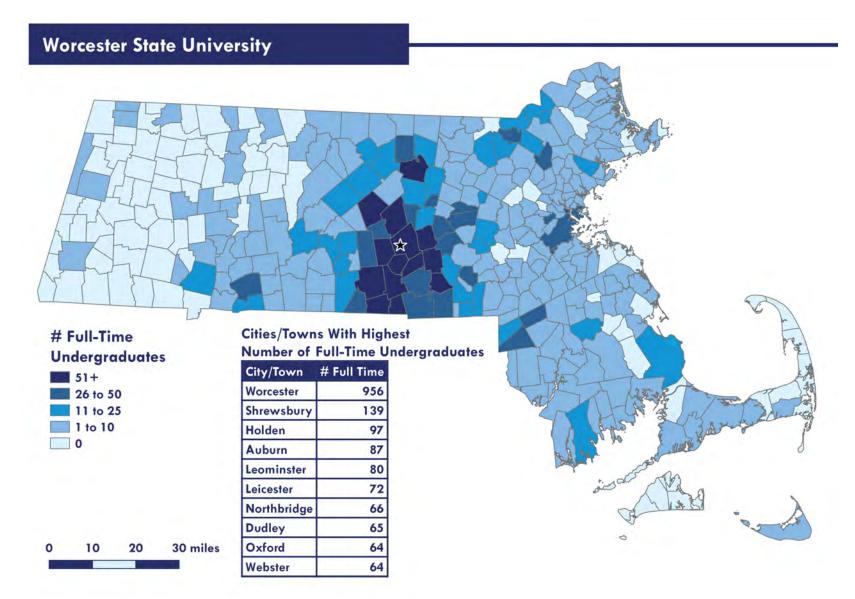
ENROLLMENT MANAGEMENT STRATEGIES





- Prior to the pandemic, had stable enrollment and no plan to grow; landlocked school – no ability to grow
- Now grappling with smaller incoming classes
 - Increased first-to-second year retention
 - Lower graduation rates losing upper division students
 - Instituted first Strategic Enrollment Management
 Plan in 2022
- Heavily emphasizing potential of state-supported Early College programs
- Paying attention to and providing for the different needs of adult students: housing, childcare
- Focusing on the one population growing in the state:
 Latine (Hispanic) students
 - Special recruitment strategy incorporating potential students' families, and through clergy and community leaders

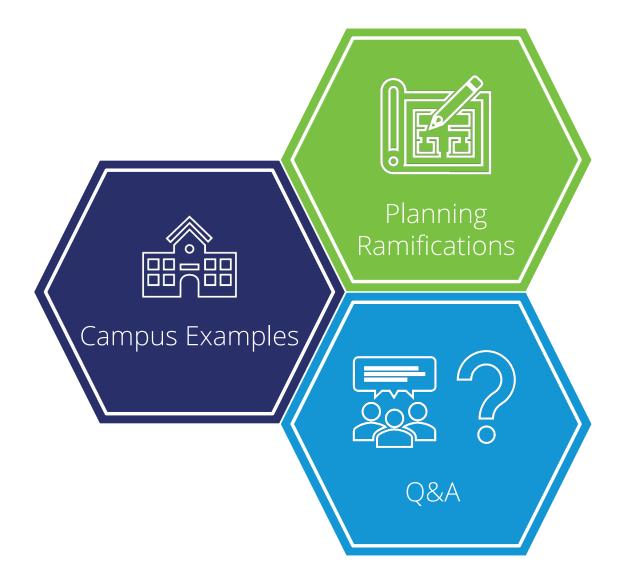
UNDERGRAD GEOGRAPHIC DISTRIBUTION, 2018



- 70% Worcester County
- 11% Middlesex County
- 0-5% Other counties



DISCUSSION OPTIONS



ACKNOWLEDGEMENTS

- Edward Adelman, Former Executive Director, Massachusetts State College Building Authority
- Ryan Forsythe, Vice President for Enrollment Management, Worcester State University
- Kerri Johnston, Dean of Enrollment Management, University of Massachusetts, Lowell
- Krista Medionte-Phillips, Assistant Provost for Enrollment Management Director of Undergraduate Admissions, Binghamton University
- Denzil Mohammed, Director of The Immigrant Learning Center Public Education Institute
- D

Demographic Perspectives

www.demographicperspectives.com

Providing data and analysis for strategy, communications, assessment, and for managing change.